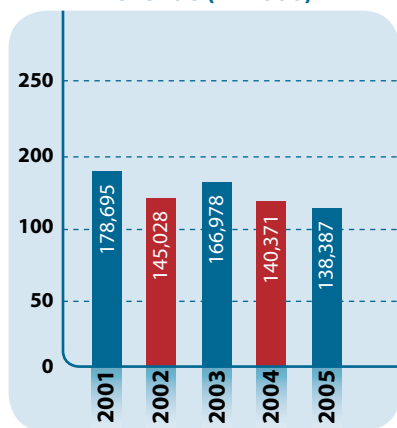


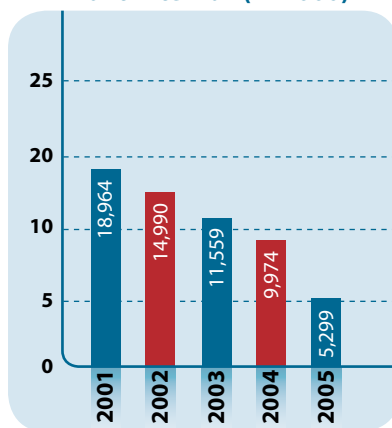
Financial Highlights

	2001 (RM'000)	2002 (RM'000)	2003 (RM'000)	2004 (RM'000)	2005 (RM'000)
Revenue	178,695	145,028	166,978	140,371	138,387
Profit after tax	18,964	14,990	11,559	9,974	5,299
Group earnings per share (sen)	28	22	17	15	8
Shareholders' funds	124,172	136,792	144,790	150,847	152,230
Paid-up share capital	68,000	68,000	68,000	68,000	68,000
Net assets per share (sen)	183	201	213	222	224
Dividend per share (sen)	8	8	8	8	8

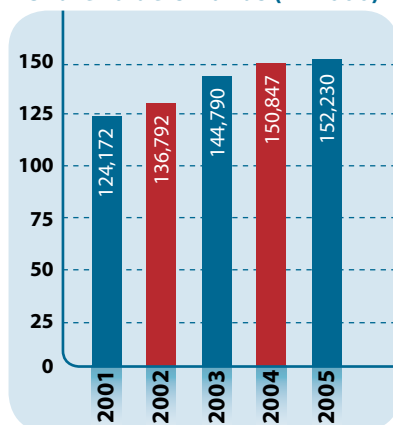
Revenue (RM'000)



Profit After Tax (RM'000)



Shareholders' Funds (RM'000)



Earnings Per Share (Sen)

